

OnGuard Reporting & Dashboards

Powerful visualization that transforms data into actionable insights

Overview

OnGuard[®] Reporting and Dashboards features leverage a modern reporting engine to provide powerful insights that enhance efficiency, safety, and security.

Utilizing the rich data within an OnGuard security management system, the OnGuard client offers standard reports that can be viewed, filtered, sorted, exported, shared, and printed to meet unique reporting needs. An optional Advanced Reporting license enables personalization of report elements and parameters, including filters and formats, as well as fonts, colors, and report titles.

The browser-based OnGuard client complements core OnGuard reporting capabilities, adding sorting, filtering, searching, and customization. The client features an intuitive user interface offering flexible scheduling, storing, and emailing of reports.

The OnGuard Dashboards feature provides powerful visualization of system, cardholder, and alarm data in a variety of graphical formats. With the Advanced Reporting option, dashboards can be customized by changing graph type, rearranging components, applying a style/color theme, or showing/hiding a graph legend. Viewable in the LenelS2[™] Console launchpad, Dashboards can be saved to create personalized views of a system and exported in a variety of formats.



Features & Functionality

- OnGuard Reports client includes 20+ standard reports including events, cardholders, access, and user transactions
- Browser-based viewing, printing, and scheduling of reports
- Complements existing core OnGuard reporting functionality
- Access reports on a variety of platforms including desktop, laptop, and tablet
- No client software installation or feature updates required
- Dynamic dashboards, embedded in LenelS2 Console launchpad, offer insights via graphical displays
- Power-scheduling feature automates critical reporting
- Export and share reports or dashboards via eMail, print, or file; supported file formats include Microsoft[®] Excel[®], delimited text, PDF, or HTML
- Customize report content with filtering and sorting

Functionality included with OnGuard version 8.1 and up:

- OnGuard Reports client includes 50+ standard reports
- Cardholder Dashboard, providing key metrics for cardholder and badge administrators
- New "Export View" simplifies data format for better export to spreadsheets and CSV files

Functionality included with OnGuard version 8.2 and up:

- Ability to add image files and text notes to reports, when Advanced Reporting Option is present
- Ability to add live filter, navigation, and parameter controls to reports, when Advanced Reporting Option is present

Functionality included with OnGuard version 8.3 and up:

- Users can save Favorite reports for easy access to frequently-used reports
- FTP publication option allows users to configure a schedule for storing reports on a specified FTP server

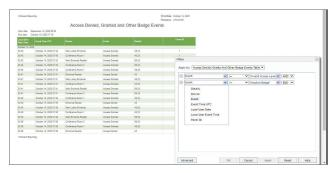
OnGuard Reporting & Dashboards

Additional capabilities with OnGuard Advanced Reporting option:

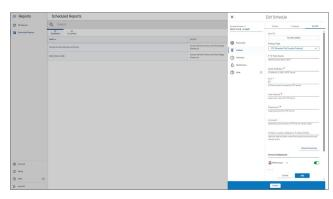
- Customize report layout and content
- · Save custom settings to a new default report
- Add additional standard and user-defined fields (UDFs) to many reports
- Modify report columns, fields, fonts and colors
- Customize data grouping, sorting, and filtering
- Customize dashboard graph type, components, and style/color theme



LenelS2 Console launchpad featuring OnGuard Reporting & Dashboard display



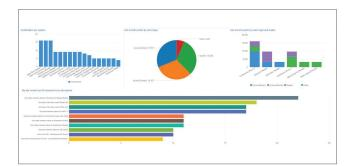
Customized Report with filter dialog



Schedule important reports to publish to secure FTP site for review

Reports	My Reports					v	
D Ny Reports	Q Search			56 shown / 50			
(g) transmission	C Orbert Repris						
	NUME or	DESCRIPTION	ACTO	н		F6	
	Access Denials and Grants by Reader.cls	Badge-related Events, grouped by mader. Supports adding Cardholder, Badge and Readers UCPs with optional Advanced Reporting License.	۲	/		1	
	Access Denials Grants and Other Bodge Events.cls	All badge-valued events, including time, reader, badge and cardholder name. All badge events will be shown, Supports adding Cardholder and Badge LBD's with optional Advanced Reporting License.	() Ren				
	Access Denied Events by Reader.cls	Access Served Events, proper by reader, Supports adding Certholder, Badge and Reader UDPs with optional Advanced Reporting License.	1 cm				
	Access Denied Events als	All Access Denied events, including time, reader, bedge and sambolder name. Degroots adding Cardholder and Badge CDFs with optional Activacies Reporting License.	 B Parameter sattings 				
	Access Granted Events by Readerate	Access Granted events, grouped by moder.	•	/	•	ī	
	Access Granted Events als	all Access dramed events, including time, reader, bedge and cardiolder name. Supports adding Cardiolder and Bedge UDFs with sphored Advanced Reporting Lowese.	o	1	•	ł	
	Access Level Assignments to Cardholders by Segment.els	Access Level Assignments to Cardholders by Segment: Supports adding Cardholder and Badge UDFs with sphoral Advanced Reporting License.	•	/	•	I	
	Access Level Assignments to Cardholders als	Lizzing of each Access Level, with each cardinolise that has taxes level assigned to them. Also summarizes the total number of badges that need to be downloaded, Supports adding Cardinologiand Badges CEPs with systemal Advanced Reporting Lizense.	0	/	•	1	
	Access Levels.cls	Access Level definitions, Supports adding Readers UDPs with optional Advanced Reporting License.	\odot	1	•	1	
	Access Parels.cls	Access Panel definitions. No single-cus per record report view available.	0	1		1	
	Active Badges Without Access Level Assignments als	Lite of active badges without access level assignments. Also summarizes total number of active badges and cardholders without access levels. Supports adding Cardholder and Badge LORs with optional Advanced Reporting License.	0	1	•		
Account	Advanced Alarm Acknowledgments.cb	All alarn advocvletyments, including the alarn information, advocvletyment noise and alarm advocvletyment noised GDPs.	۲	1	•		
) About	Advanced Badges Report.cls	With the Achieved Reporting Intense, this report allows creating surface hadge reports. Landscape layout with empty space enables adding more solumes, including Cardholder, Vistor and Eadge UDFs.	۲	/			
D Help []	Advanced Visitor Report ets	With the Advanced Reporting Icense, this report allows creating current visitor reports. Landscape layout with angly space evables adding more columns, including. Visitor ICPs	٢	/		1	
Lopitut		With the Advanced Reporting Interest, this report allows creating custom cists reports. Lendscape layout with empty space enables adding more columns, including, Vart. Votor. Host (Castholder) and					

OnGuard Reports - list of reports



Customized OnGuard Dashboard feature

OnGuard Reporting & Dashboard

Prerequisites for OnGuard Reporting and Dashboards client

- OnGuard system version 8.0 or higher
- Support for OnGuard ES, ADV, PRO, and OnGuard Enterprise (ENT) systems
- OnGuard Advanced Reporting option is licensed on a per OnGuard server/region basis
- Supported in OnGuard Cloud

Browser Compatibility

Browser	Compatible			
Google Chrome™	Yes			
Microsoft Edge®	Yes			
Apple Safari® iOS	Yes			
Apple Safari® macOS®	Yes			



LenelS2.com

(866) 788-5095

Specifications subject to change without notice.

0 2024 Honeywell International Inc. All Rights Reserved. All trademarks and service marks referred herein are property of their respective owners. 2024/09